12 mm

PROFILE GUIDE

Value Engineered Flooring Systems

HEAD OFFICE & DESPATCH CENTRE 8 Selgar Avenue, TONSLEY South Australia 5042

Phone: 1300 786 585 Email: admin@spectrumfloors.com.au Web: www.spectrumfloors.com.au



5 Permis

oineeim

KEY FEATURES

- Extended insert design ensures superior and maximum safety underfoot.
- Locking mechanism secures insert in place.
- Recess to accommodate floor covering.
- Ensures secure fit of profile to step.

KEY FEATURES

KEY FEATURES

KEY FEATURES

materials.

-

requirements.

 Concealed fixing eliminating the need for cover plugs and offering a neat finish.

Some profiles meet AS1428 design

Tried and proven since 1960's

Wide colour range of inserts

Versatile for use with many stair

High slip-resistance wet and dry Suitable for exterior and interior use

Durability - extremely tough.

- Mechanical lock for insert.



XT stair edgings offer the ultimate solution in reducing slips, trips and falls on stairs and comprises aluminium channels with a choice of inserts. The insert extends around the leading edge of the stair edging to ensure that foot contact is always made with the slip-resistant element of the stair edging.

INSERT CHOICE

XT Aluminium channels are available with a choice of Xtra-grip or Interior inserts.

The Carpet system allows the channels to be fixed to the step first, with the insert fitted once the channel has been secured, thus providing a neat finish.

Carpet profiles are available in Aluminium or Bronze. (Bronze special order)

INSERT CHOICE Supplied with Interior insert (standard finish).

Traditional stair edgings offer a functional solution for protecting floor coverings and helping to reduce accidents on stairs. Traditional stair edgings comprise of Aluminium or Bronze, Chrome and PVC-u hardnose channel (to special order), with a choice of insert.

INSERT CHOICE

Traditional Aluminium and Bronze channels are available with a choice of Xtra-grip Interior or Exterior inserts. Traditional PVC-u and Chrome channels are available with Xtragrip Interior inserts.

Spectrum Stairtile is a hard wearing slip-resistant flooring material for use in a wide range of specifications.

It can be used as a complete stair covering for all types of stairs, or as an insert set into marble, terrazzo,wood, steel, concrete and tiles.

Stairtile is ideal for use in internal and external applications and in both wet and dry conditions.

Spectrum Advance Interlock LED System is the result of extensive research development and on-site experience.


The modular electrical system is easily installed and features low maintenance, maximum performance with low energy costs.

For further information on the wide range of profiles and componentry please contact Technical Service on 1300 786 585.










KEY FEATURES

- Quality safety stair treads.
- All modular electrical componentry.
- LED energy efficiency.
- Complimentary technical advisory service.
- Very wide range of profiles
- All inserts meet or exceed AS4586-2012 slip tests and are LRV reflective.



ADVANCE INTERLOCK

X

ELITE

TRADITIONAL

ш

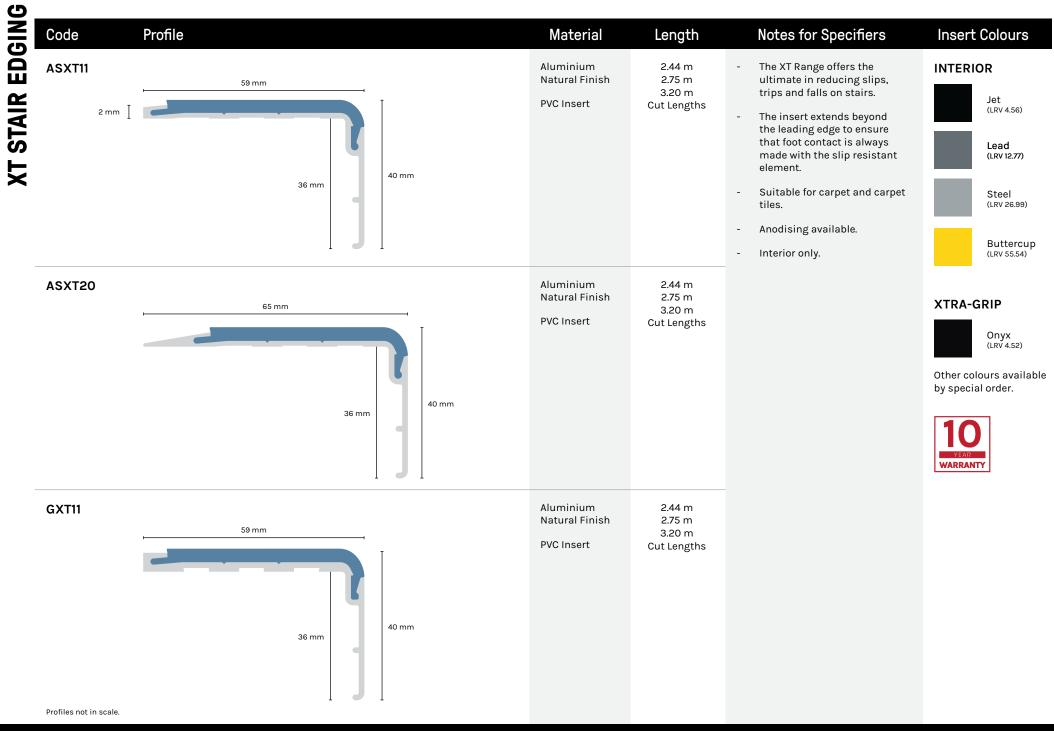
STAIRTIL

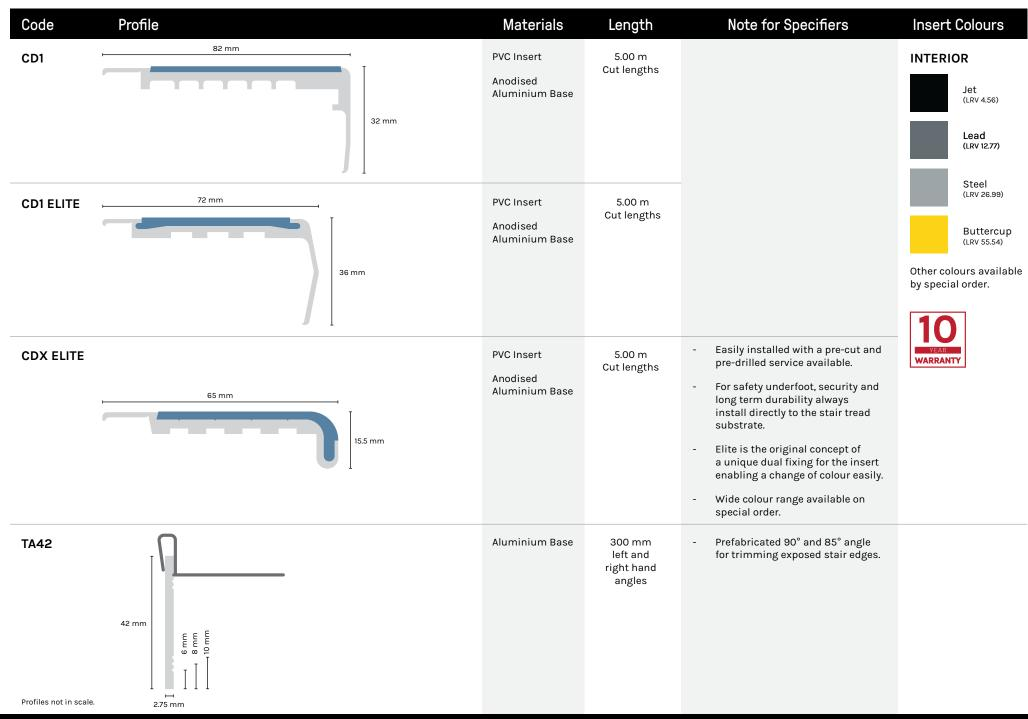
Spectrum Inserts

- Provide slip-resistance at the step edge to reduce the risk of slips, trips and falls on stairs
- Are designed and tested to ensure optimum performance throughout the life of the product
- Are measured for Light Reflectance Values (LRVs) to provide a colour contrast to ensure the step edge is clearly visible
- The environment determines the type of insert needed.


All Spectrum inserts achieve wear classifications of: Group T - Class 34 - Commercial Very Heavy; Group T - Class 43 - Light Industrial Heavy

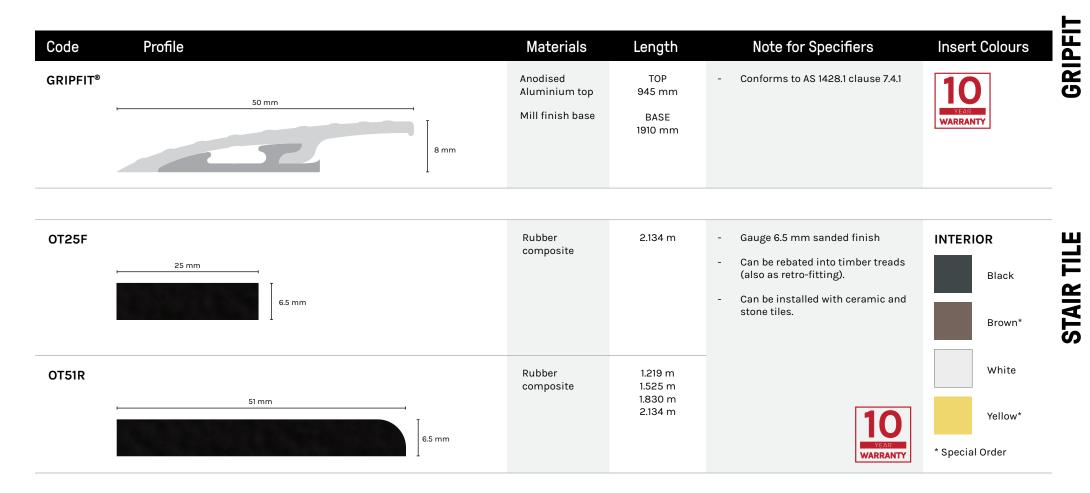







CARPET STAIR EDGING

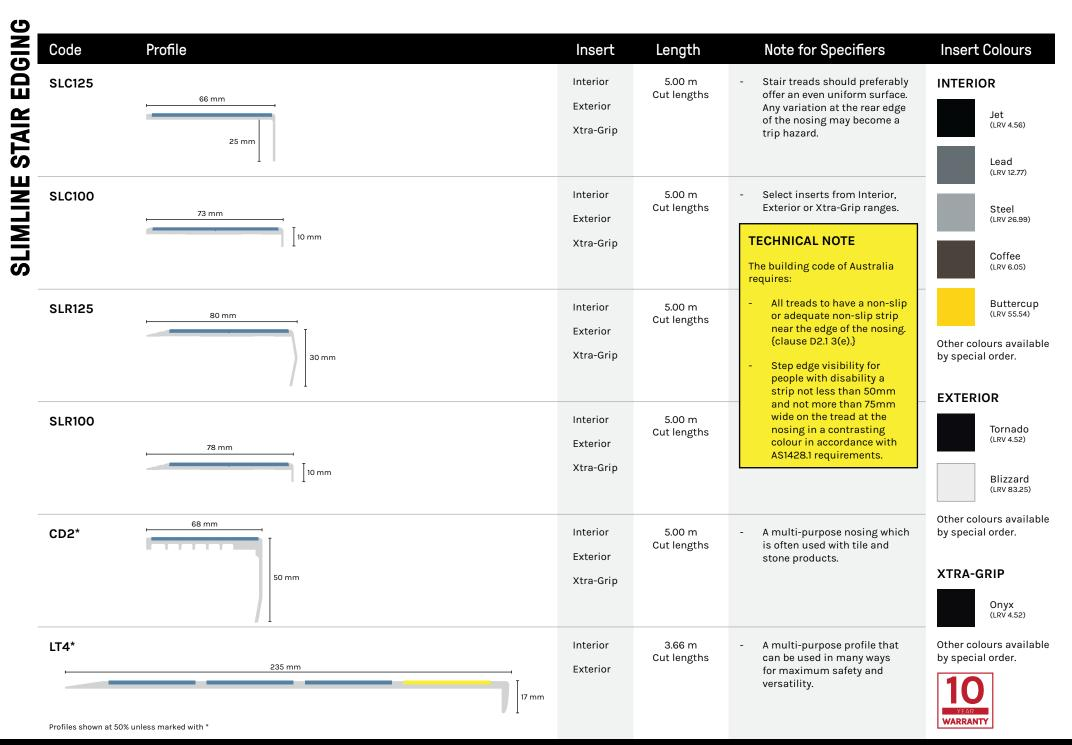




Special Profiles / Custom Profiles / Design Service

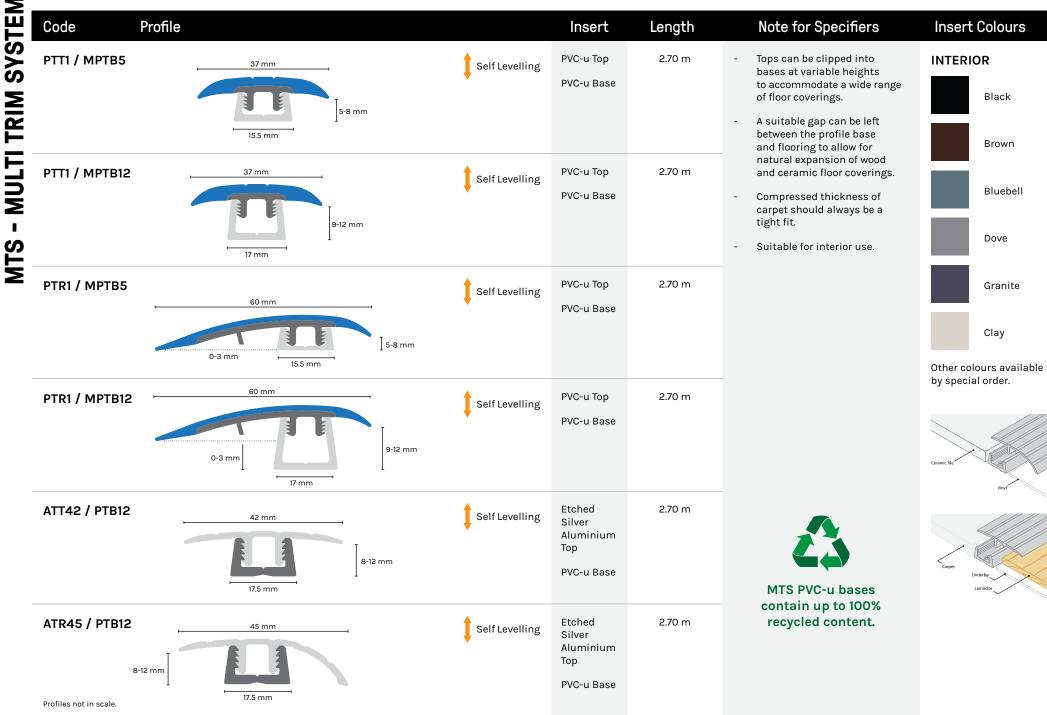
A wide range of profiles and inserts including photo luminescent are available to meet diverse needs, drawing on products manufactured from bronze, chrome, rigid and flexible PVC.

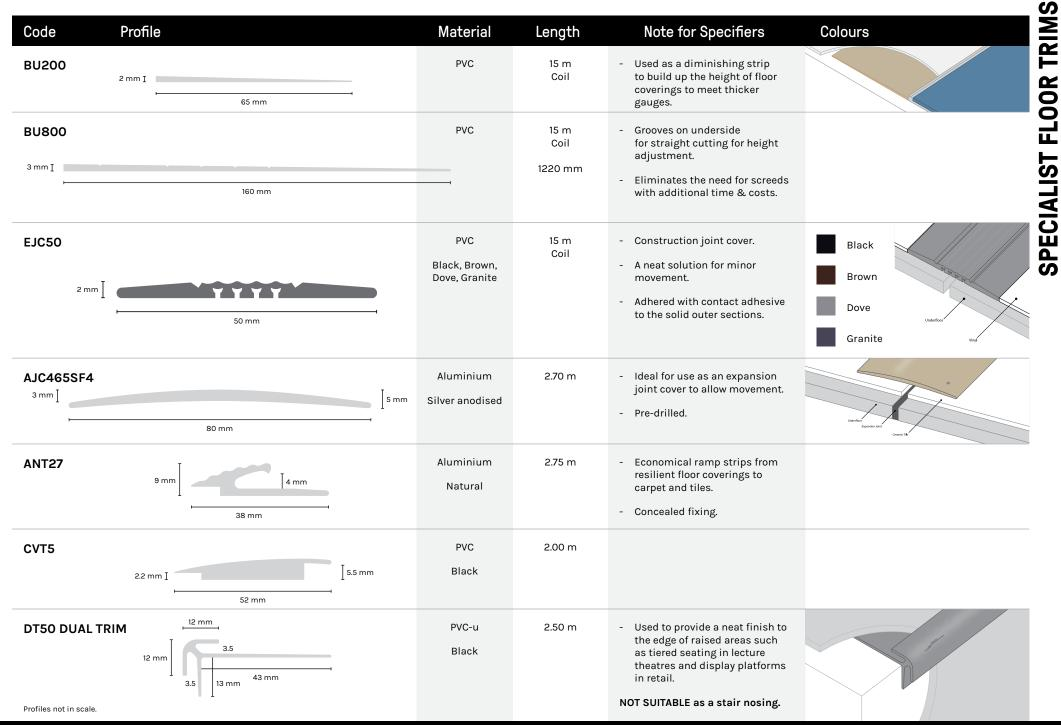




Code Pr	ofile		Insert	Length	Note for Specifiers	Insert Colours
FXT21 / FXB336	22 mm 8 mm 6 mm 33 mm	400mm min curve on-site Replaceable Tops	PVC-u Top PVC-u Base	2.50 m	 Clip Top FX is a unique two piece product allowing design flexibility. Tops are PVC-u and bases are PVC-u for curves and aluminium for straights. Easily formed on-site without the need for heat. Tops can be replaced with a refurbishment program. Profiles are suitable for interior use only. Clip Top FX bases should always be fitted on top of the resilient floor covering when used in a ramp configuration. PVC-u bases are pre-punched for on-site curving. Latex screed should be used with resilient floor coverings to prevent pre-punched bases shadowing through. 	Jet (LRV 4.56)
FXT21 / AFT336	22 mm 8 mm 6 mm 33 mm	Replaceable Tops	PVC-u Top Aluminium Base	2.50 m		Steel (LRV 26.99) Coffee (LRV 6.05) Buttercup (LRV 55.54) Other colours available by special order.
FXT21 / FXB339	22 mm 11 mm 33 mm 22 mm 15 mm 15 mm	400mm min curve on-site Replaceable Tops	PVC-u Top PVC-u Base	2.50 m		
FXT21 / FXB3312	22 mm 14 mm 12 mm 33 mm	400mm min curve on-site Replaceable Tops	PVC-u Top PVC-u Base	2.50 m		
FXR40 / FXB336	40 mm 6 mm 33 mm	900mm min curve on-site Replaceable Tops	PVC-u Top PVC-u Base	2.50 m		
FXR40 / AFT336	40 mm 6 mm 33 mm	Replaceable Tops	PVC-u Top Aluminium Base	2.50 m	bases contain up to 100% recycled content.	

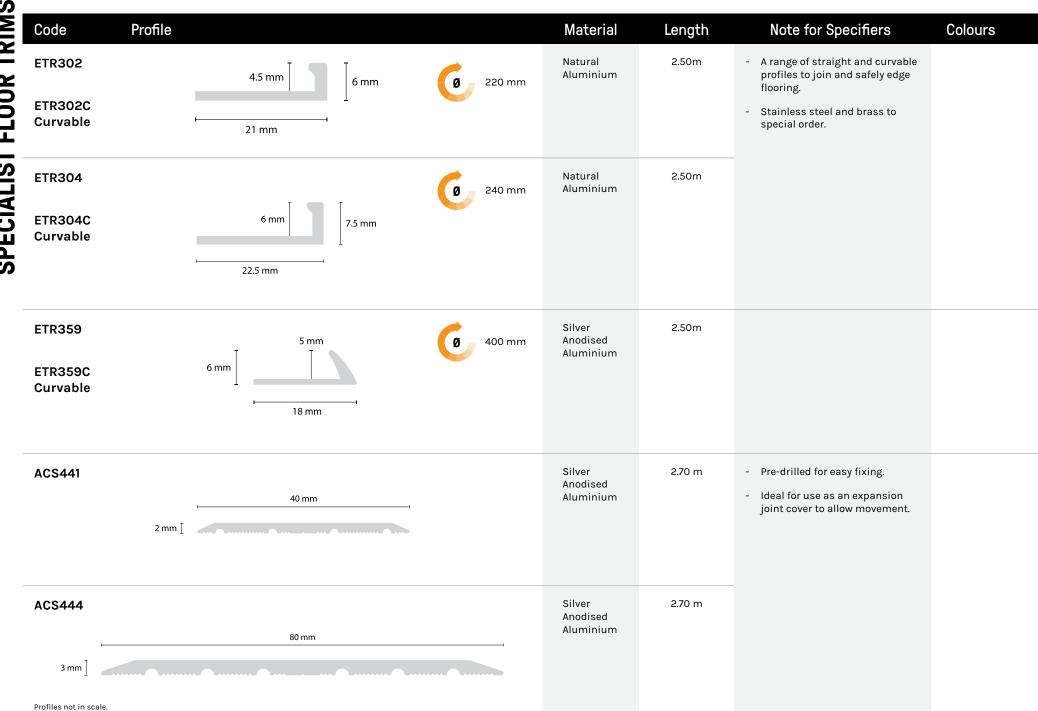
CLIP-TOP FX

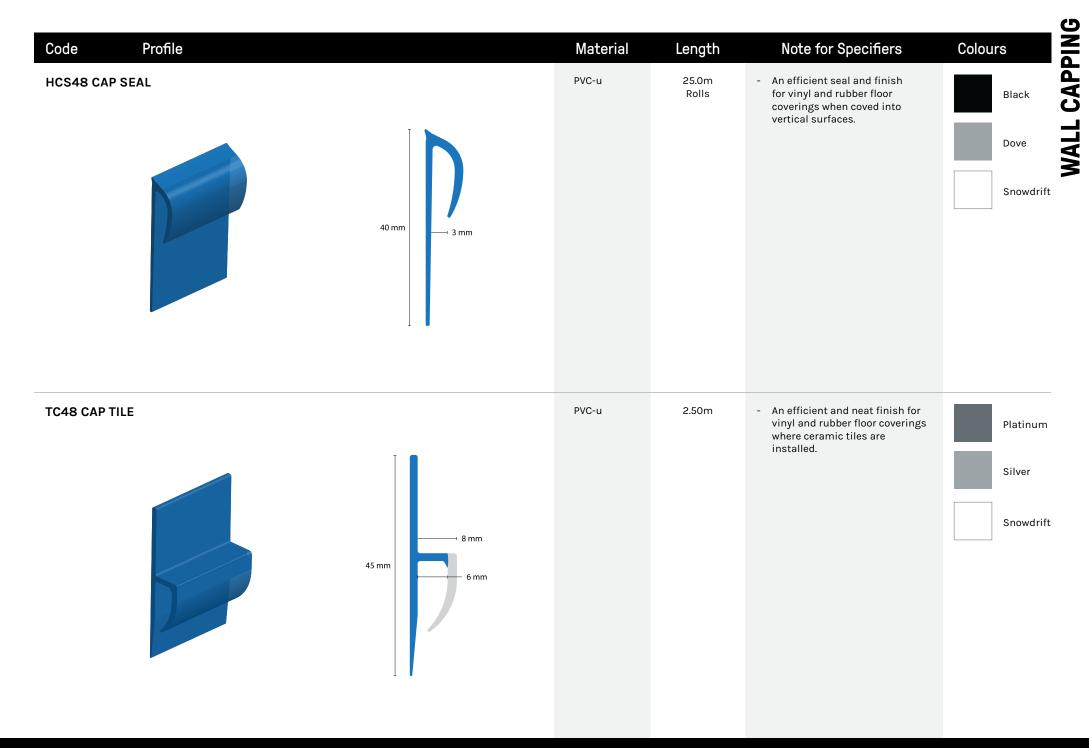




Profile Guide

11





TECHNICAL INFORMATION

Value Engineered Flooring Systems

Custom Profiles, Design Service

A wide range of special profiles are available to meet the needs of the wide diverse range of installation requirements manufactured from brass, aluminium, rigid and flexible PVC. Included in the range are:

- 17 Brass profiles
- 73 Aluminium profiles
- 20 Insert colours.

For further information contact Spectrum Floors or your local distributor.

Installation

It is important that all fixing surfaces are sound, clean and dry.

Stair Edging profiles should be chosen to match the type of floor covering and step shape. Slight irregularities between the tread and profile are taken up by gap filling cartridge adhesive used with screws to prevent clatter and rocking in use. Serious irregularities must always be made good first. (Detailed drilling procedures available on request). It is recommended product is ordered, cut to length, pre-drilled and fixings supplied referred to as 'Package Price' for ease of installation and transport.

Stairtile is easily cut with a 'fibre disc'. For timber treads - route and glue with cartridge adhesive.

Internally & chemical set 2 part adhesive externally on granolithic surfaces - cast a rebate and install with epoxy adhesive. For ceramic tiles - set in conjunction with mortar adhesive.

Elite Carpet Trim bases are installed with cartridge adhesive and screws which should be staggered at 150mm centres.

Inserts for nosings and trims are trimmed approximately 3mm per metre oversize. Peel away release paper from one end and position within the fixing grooves. The other end is inserted in the same way, then work towards the centre from each end removing the release paper to suit. (Minimum working temperature 18°C). **REQUIRED FOR 10 YEAR WARRANTY.**

Clip Top bases are installed with screws and cartridge adhesive. The tops are removable and should not be adhered.

Maintenance

All stair edges and floor trims should be cleaned at least once a week to maintain their appearance and prevent the build-up of dirt or grease which could prove hazardous.

Aluminium can be lightly burnished with steel wool (mill finish).

Brass should be cleaned regularly with a proprietary metal polish and a duster taking care not to discolour the nosing inserts.

Inserts and Stairtile are best cleaned with a mild alkaline detergent. N.B. Do not use solvent cleaners, floor sealants or polishes which will reduce the slip resistance properties.

Detailed installation and maintenance instructions are available from your local distributor.

Spectrum Floors product information is provided in good faith based on our knowledge and experience to date but cannot cover or anticipate every possible application or site installation. Please use your professional consultant as Spectrum Floors expressly disclaims all and any liability to any user for consequential loss or damage. Spectrum Floors reserves the right in the interests of quality and performance to improve or change all product and components without notice. Colours are subject to batch variation and to the limitations of printing in this catalogue.

We welcome your enquiry for free samples and complimentary technical advice. Please contact your local distributor or Freecall 1800 888 256

For more information visit spectrumfloors.com.au

Head Office & Despatch Centre 8 Selgar Avenue, TONSLEY South Australia 5042

Phone: 1300 786 585 Email: admin@spectrumfloors.com.au Web: www.spectrumfloors.com.au



This information is correct at the time of printing 15/01/2019 but the manufacturer reserves the right to carry out modification aimed at product improvement without notice. NOTE: Due to manufacturing limitations there may be variations between the colours of actual flooring and samples images in this brochure. ® Spectrum Floors 2019